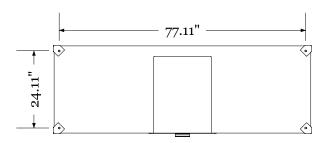
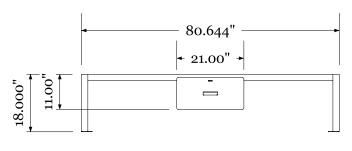


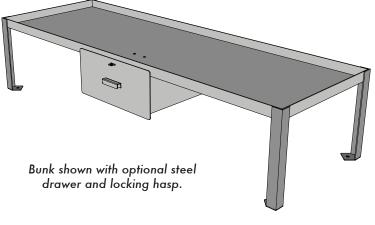
The Derby Steel™ Welded Single Bunk

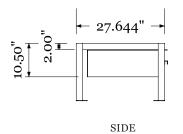


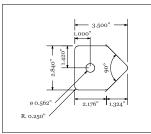
MOUNTING HOLE PATTERN DIMENSION (27" x 80" INSIDE BED PAN DIMENSION)



FRONT







FLOOR MOUNT DETAIL

OVERVIEW

Heavy duty steel bunk intended for sleeping areas in correctional environments.

FABRICATION

Laser cut and welded steel bed pan. All bunks have a baked-on polyester powder coat semi-gloss finish. Slide rails and drawers are constructed from welded steel. Welded steel hasp for securing drawer with a padlock if desired.

MATERIAL - OPTIONS AS SHOWN

- 27" x 80" 10 gauge steel pan.
- 2" x 2" x 3/16" standard angle steel legs.
- 12 gauge floor mounting tabs with 9/16" diameter holes are provided for welding or bolting to the floor.
- 18" x 24" steel drawer has a 12 gauge body with a 10 gauge faceplate and handle.
- 10 gauge security hasp.
- 12 gauge slide rails.
- 2" x 2" x 3/16" standard angle drawer stops.

COLOR

Vitracoat T.K. Gray.

WEIGHT

TBD

OPTIONS

- Steel drawers (please specify one or two when ordering).
- Locking hasps.
- Rail slides for property boxes.
- Prime coat.
- 12 gauge steel w/hemmed bed pan edges.
- Custom sizes available.

ASSEMBLY

No assembly required.

INSTALLATION

Weld or bolt unit to wall plates or bolt to floor.*

WARRANTY

1 year limited replacement warranty.

MAINTENANCE

Easy clean up with a damp cloth and mild detergent.

^{*}Floor and wall mounting hardware not included.

